













cee

Shapely and stylish, Cee will look good in any environment providing clients, visitors or colleagues with oodles of comfort. The cleverly designed back on the two seater model provides space between users and ensuring that both seat areas can be comfortably utilised. Two-tone upholstery can be employed to stunning effect on this high quality suite.



Cee -1 H690 : W670 : D660 : SH405

Cee -2 H690: W1200: D660: SH405

Retail P	rice	0	1	2	3	4	5
Cee-1	Single seater tub chair	455	495	540	625	700	840
Cee-2	Two seater tub chair	720	780	845	975	1085	132

cloud

Cloud is simply a stunning range of tub chairs that will grace any relaxed seating environment. With its generous seat and shapely arm detail, Cloud sits beautifully in either one or two seater models and is available with beech feet as standard. Other feet options are available as are loose cushions.



Retail Price		0	1	2	3	4	5
CLOUD -1NB	Single seat tub chair with beech feet	627	696	806	872	1179	1695
CLOUD - 2NB	Two seater tub chair beech feet	810	887	1008	1082	1424	2245
CUSHION	Soft loose cushion	56	71	78	106	162	230

hunter tub

Hunter is a truly versatile range and is available with a choice of two wooden leg options, a tapered raised four star chrome base with castors, a four star flat base with either fixed height or gas lift height, a sled base or a five star swivel base with gas lift.







Hunter-4W H880: W590: D580: SH460 Hunter-4TW H910: W590: D580: SH490 Hunter SK H880: W590: D580: SH460







Hunter-4C H880: W590: D580: SH460 Hunter-4A H880: W590: D580: SH460 Hunter 5C H860-990: W590: D580: SH440-570 (also available with gas lift)

Retail Price		0	1	2	3	4	5
Hunter-4TW	Wooden four leg base chair	510	550	573	643	705	805
Hunter-SK	Chrome sled base chair	355	395	418	488	550	650
Hunter-4C	Four star chrome base with castors	439	479	502	572	634	734
Hunter-4A	Flat four star base chair	385	425	448	518	580	680
Hunter-4A-GL	Flat four star base chair with gas lift	385	425	448	518	580	680
Hunter-5C	Five star swivel base chair	399	439	462	532	594	694

hunter tub

With seven models to choose from, Hunter Tub provides an excellent solution for a wide variety of applications including boardrooms, meeting areas, social spaces and reception areas. Two-tone upholstery provides a modern twist and can be cleverly utilised to enhance any corporate or leisure environment, creating a professional and stylish finish.





Hunter-4SP H880 : W590 : D580 : SH490

Hunter-4W H880 : W590 : D580 : SH460

Retail Price		0	1	2	3	4	5
Hunter SP	Four star raised chrome base chair	459	499	522	592	654	754
Hunter 4W	Wooden four leg base chair	399	439	462	532	594	694

LOL-SK

Skid framed base

Happiness is a chair called LOL, which brings with it an air of smart, modern sophistication. With a choice of four bases: raised 4 star swivel base, wooden 4 legged base, flat swivel 4 star base with or without gas lift and skid framed base, LOL lends itself to two tone upholstery so clients can be even more creative. LOL is ideal for foyers, receptions, break-out areas or any meeting or open spaces.



LOL-4TW H865 : W590 : D680 : SH475

LOL-4A H800-920 : W590 : D680 : SH410-530

 Retail Price
 0
 1
 2
 3
 4
 5

 LOL-SP
 Raised 4 leg chrome base
 336
 360
 387
 431
 474
 565

 LOL-4W
 Wooden 4 leg base
 410
 434
 461
 504
 549
 640

 LOL-4A
 Flat 4 leg aluminium
 290
 314
 341
 385
 429
 520

 LOL-4A-G/L
 Flat 4 leg aluminium with gaslift
 290
 314
 341
 385
 429
 520

300 324 351 395 439 530



LOL-SK H800 : W590 : D680 : SH410

neon

Smart and trendy, Neon is a space saving tub chair which is ideal for break-out, leisure, meeting and informal areas. Single seat Neon is available with four base options, four legged chrome, four legged raised spider chrome, four legged wooden and chrome trumpet base providing style and versatility. The two seater comes as standard on a four chrome leg base.





Neon-4W H780 : W595 : D700 : SH475



Neon-TP H780: W595: D700: SH475



Neon-4P H780 : W595 : D655 : SH475

Neon-SP	H780 ·	W595	· D700 ·	SH475

Retail pric	e	0	1	2	3	4	5
Neon-4P	4 leg chrome base	315	344	378	412	445	599
Neon-SP	4 leg raised chrome spider base	378	386	420	454	487	641
Neon-4W	4 legged raised wooden base	378	386	420	454	487	641
Neon-TP	Chrome trumpet base	410	418	452	485	519	672
Neon-24P	Two seater with 4 leg chrome base	487	525	570	730	810	1250



poppet

Available with polyurethane shell in black, navy, grey or white and either beech or black wooden legs or a chrome sled base. Poppet provides a comfortable stylish and practical solution for a whole host of meeting or leisure environments.



Retail Prid	ce	0	1	2	3	4	5
POP-4B	Chair with black wooden legs	399	412	427	454	476	541
POP-4W	Chair with beech wooden legs	399	412	427	454	476	541
POP-S	Chair with sled base	399	412	427	454	476	541
Suffix B	Black shell						
Suffix W	White shell						
Suffix G	Grey shell						
Suffix N	Navy shell						

pro-tub

Expertly constructed from hardwood and combining fluted upholstery lines with a flared frame and a bowed edge on the front of the seat, Pro-Tub is the epitome of style and comfort. There is a choice of three foot options in black, chrome or beech show-wood and a choice or combination of single, two or three seater models. Full front versions are also available.



Retail Price	9	0	1	2	3	4	5
PTC01	Single seat with stand off feet	325	378	438	534	590	858
PTC02	Two seater with stand off feet	507	589	684	834	924	1345
PTC03	Three seater with stand off feet	727	789	834	1020	1190	1695
PTT	Round table glass top stand off feet	t 319	337	362	381	430	646
Р	Polished feet	17					
NB	Beech wooden feet	29					
F	Full front option	add10%					

solar

Contoured, curvy and with a generous seat Solar is a very comfortable tub chair that suits a wide variety of applications. Its clever design lends itself beautifully to two-tone upholstery creating thought provoking and stylish seating solutions whether in a reception, break-out or lounge area. A complementing toughened 12mm glass top table with high quality chrome trumpet base is also available. Please select either wooden or chrome feet then ordering.



Solar-NB H890: W640: D650: SH435

Retail Price		0	1	2	3	4	5
Solar-NB	Tub chair beech wood feet	405	449	523	580	640	790
Solar-P	Tub chair chrome feet	405	449	523	580	640	790
Solar Table	Coffee table glass top	390					

scarla


Scarla can be supplied with a number of bases including show-wood beech legs, a chrome sled base, raised 4 star spider base with castors, a chrome disc base and a five star chrome base with castors.



(shown with show-wood outer shell in white)

scarla

Manufactured using long lasting durable moulded foam around a sturdy steel sub-structure Scarla is an attractive tub armchair and is available with either a fully upholstered or a lacquered laminated back in either white or anthracite.



SCA-2-4W H850: W600: D590: SH450

Retail Price		0	1	2	3	4	5
SCA-2-SK	Chrome wire sled base	497	543	585	651	712	829
SCA-2-4W	Four beech leg base	549	595	637	703	764	881
SCA-2-DISC	Swivel disc base	572	618	660	726	787	904
SCA-2-5ST	5 star base and rocking tilt	549	595	637	703	764	881
SCA-2-4ST	Spider 4 leg castor base	572	618	660	726	787	904
Suffix WG	Show-wood outer shell in anthracite	28					
Suffix WW	Show-wood outer shell in white	28					

softee

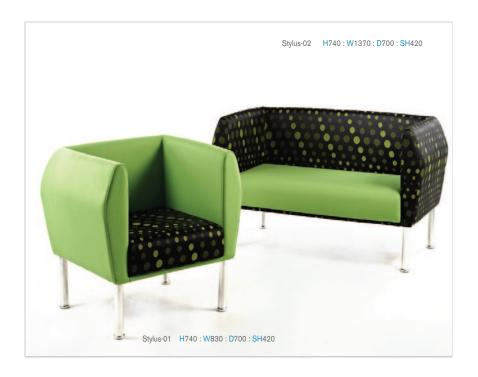
If you require stunning design and the ultimate in comfort, Softee provides the perfect solution. Available in one and two and a half seater models, Softee can be uniquely upholstered in two colourways to emphasise the eye catching and elaborate sewing detail. Beech feet are fitted as standard.



Retail Price		0	1	2	3	4	5	
Softee 1NB	Single seat armchair	666	716	785	842	991	1105	
Softee 25NB	Twin plus settee	1115	1192	1296	1382	1606	1779	

stylus

Stylus is a comtemporary suite of reception seating designed to create a light and airy vista. Sleek lines and plush upholstery combine with cleverly designed angular arms and long satin aluminium legs the result of which is an impressive and comfortable seating solution.



Retail Price	e	0	1	2	3	4	5
Stylus-01	Single seat with aluminium legs	673	791	890	951	1232	1750
Stylus-02	Two seater settee with aluminium legs	872	942	1054	1123	1438	2260

boxer

Manufactured from quality materials Boxer is a crisp, comfortable range of seating available in one, two or three seat versions with arms that beautifully enhance the aesthetics of the product. To ensure that Boxer sits perfectly in a variety of potential applications, the product is available with soft or firm seat foams depending on the prefered use. We recommend firm seat foams for foyer or reception suites and soft foam for more relaxed applications. Chrome feet are provided as standard but may be swapped for Beech or Mahogany wooden feet if preferred.



Boxer-3P H840 : W1870 : D880 : SH460

Retail Price		0	1	2	3	4	5
Boxer-1FP	Single armchair with firm seat foam, chrome feet	550	650	708	885	1040	1395
Boxer-2FP	Two seater with firm seat foam, chrome feet	745	885	965	1212	1430	1850
Boxer-3FP	Three seater with firm seat foam, chrome feet	940	1100	1195	1480	1730	2240
Suffix S	Soft seat foam (eg Boxer-1SP)	20					
Suffix B	Beech feet (eg Boxer-1FB)	30					
Suffix M	Mahogany feet (eg Boxer-1FM)	30					

concord

Shapely and stylish with an emphasis on comfort, Concord provides an excellent solution for any soft seating application. Available in one, two or three seater versions, Concord lends itself beautifully to two-tone upholstery.



Retail Price		0	1	2	3	4	5
CC9001P	Single seat armchair	679	730	840	960	1120	1160
CC9002P	Two seater settee	912	984	1150	1310	1470	2120
CC9003P	Three seater settee	1173	1280	1559	1786	2233	2990

icon

Posture sprung seats and generous cushioning ensure Icon is something to be enjoyed and admired. Models include one, two or three seater options with regular or low arm combinations. Complementary and versatile one, two or three seater pouffe and matching tables with glass inlayed top complete the range.



Retail Price		0	1	2	3	4	5
IC41-11	Single seat armchair high/high arm	645	705	777	870	1065	1245
IC42-11	Two seater settee high/high arm	855	950	1080	1190	1465	1730
IC43-11	Three seater settee high/high arm	1090	1215	1385	1525	1895	2235
For low arm p	lease change code suffix to 10 (low right arm	n sat) ; 01	I (low le	ft arm s	at) or 00	(both lo	w arms)
IC41L	Single pouffe	304	335	377	413	506	578
IC42L	Twin pouffe	426	480	554	614	772	894
IC43L	Triple pouffe	560	637	741	827	1051	1224
IC40T	Square table, glass top	374	399	435	464	540	598

retro

A combination of traditional hand crafted manufacturing and with modern styling creates Retro, which is available as a one or generous two and a half seater with either wooden or chrome feet. Complementing tables are also available.



Retail Price		0	1	2	3	4	5
Retro-1NB	Single seat armchair beech feet	725	808	925	1020	1275	1590
Retro-25NB	Twin plus seater beech feet	1170	1295	1465	1605	1975	2298
RTTP-NB	Rectangular table beech feet	325	335	355	370	415	460

^{*} Replace NB with P for chrome feet

pittsburgh

The backs of the units can be supplied full width or slightly narrower to create two distinctive options, the cost is the same for either style.



PB1000 H680: W750: D750: SH410 PB2000 H680: W1460: D750: SH410 PB3000 H680: W2100: D750: SH410

Model shown PB2000



PB1000AR/AL H680: W750: D750: SH410 PB2000AR/AL H680: W1460: D750: SH410 PB3000AR/AL H680: W2100: D750: SH410

Model shown PB2000AL



PBF1000AA H680: W750: D750: SH410 PBF2000AA H680 : W1460 : D750 : SH410 PBF3000AA H680: W2100: D750: SH410

Model shown PBF3000AA

Suite shown PB2000AR, PB3000AA

Retail Price		0	1	2	3	4	5
PBF3000	Full back three seater unit	795	845	915	995	1360	2630
PBF3000AR	Full back three seater unit with right arm (sat)	905	975	1055	1166	1580	2980
PBF3000AL	Full back three seater unit with left arm (sat)	905	975	1055	1166	1580	2980
PBF3000AA	Full back three seater unit with both arms	1015	1105	1195	1315	1800	4330
PB1000TG	Square matching table with inlayed glass top	300	320	350	380	440	550

(For narrow back units please remove F from code, e.g. PB2000)

pittsburgh

Combining a crisp contemporary look with comfort and flexibility Pittsburgh is an excellent solution for reception, meeting and social spaces away from the office. Units can be supplied in one, two or three seater versions with or without single or double arms.



Retail Price		0	1	2	3	4	5
PBF1000	Full back single unit	360	390	440	480	590	930
PBF1000A	Full back single corner/ arm unit	470	520	580	640	810	1280
PBF1000AA	Full back single armchair	580	650	720	800	1030	1630
PBF2000	Full back two seater unit	580	620	680	740	980	1790
PBF2000AR	Full back two seater with right arm (sat)	690	750	820	900	1200	2140
PBF2000AL	Full back two seater with left arm (sat)	690	750	820	900	1200	2140
PBF2000AA	Full back two seater with both arms	800	880	960	1060	1420	2490

(For narrow back unit please remove F from code, eg. PB2000)

rocca

Rocca combines design with comfort and lends itself to eye catching two-tone upholstery that will look and feel good in any soft seating application.

Rocca can also be supplied with buttons in the back as required and these too can be made in a variety of colour combinations for an even more striking finish.



Rocca -1P H740 : W750 : D780 : SH440

Rocca-2P H740: W1300: D780: SH440

Retail Price		0	1	2	3	4	5
Rocca -1P	Single armchair	665	750	835	935	1040	1240
Rocca -2P	Two seater settee	775	890	1015	1135	1325	1595
Rocca -3P	Three seater settee	965	1080	1225	1395	1605	1949
Buttons -1	Buttons single armchair	50					
Buttons -2	Buttons two seater	80					
Buttons -3	Buttons three seater	105					

rocca wood

Rocca provides a stylish and retro looking solution for both casual and formal meeting areas and the clever use of buttons in the upholstery along with wooden legs provides clients with a softer and less corporate look.

One, two and three seater units are available.







Rocca -1W H740 : W750 : D780 : SH440

Rocca -2W H740 : W1300 : D780 : SH440

Retail Price		0	1	2	3	4	5
Rocca -1W	Single armchair	665	750	835	935	1040	1240
Rocca -2W	Two seater settee	775	890	1015	1135	1325	1595
Rocca -3W	Three seater settee	965	1080	1225	1395	1605	1949
Buttons -1W	Buttons single armchair	50					
Buttons -2W	Buttons two seater	80					
Buttons -3W	Buttons three seater	105					

stanza

Stanza is both elegant and extremely comfortable and will provide the perfect solution for any casual meeting environment. The cleverly designed hardwood mainframe and beautifully crafted double tapered chrome legs create a simply stunning effect. Seat and back foams are soft yet resilient to enhance what is a gorgeous suite of chairs.







Stanza -1 H870 : W830 : D790 : SH465

Stanza -3 H870 : W1830 : D790 : SH465

Retail Price		0	1	2	3	4	5
Stanza -1	Single armchair	755	795	895	1000	1350	1565
Stanza -2	Two seater settee	985	1150	1195	1350	1800	2225
Stanza -3	Three seater settee	1300	1450	1595	1700	2350	2920

wedge

Visually appealing modular reception seating available in a one or two seat unit with natural beech feet as standard, Wedge provides a comfortable solution in any reception, break-out or relaxed seating areas. Wedge is constructed from high quality hardwoods to create a durable yet elegant product that will provide many years of service.



Retail Price		0	1	2	3	4	5
Wedge-01NB	Single seat unit wooden legs	481	514	546	600	633	789
Wedge-02NB	Two seater unit wooden legs	833	898	963	1071	1136	1449

atlantic

Atlantic is an attractive modular unit chair that can be used in a variety of reception, break-out or relaxed seating areas. Its cleverly designed frame allows chairs to be either joined together or gapped and as the back is slightly narrower than the seat, a line of chairs create a visually appealing aspect. The unit is also nicely shaped at the back so if used in open areas, its curved aspect is easy on the eye.



ATF-1 H960: W600: D720: SH460

Retail Price	ce	0	1	2	3	4	5
ATF-1	Single Seat	265	294	330	385	420	579
Link	Link per seat	25					

cabbie

Providing stylish versatility, Cabbie is ideal for a whole host of social space applications including receptions, staff rooms, meeting and waiting areas and anywhere that requires a crisp and comfortable seating solution. Tables can be applied in-line, used for 90 degree corners or positioned free standing.



Retail Pric	e	0	1	2	3	4	5
CB1000	Single unit no arms	224	258	295	370	433	554
CB1000AA	Single armchair unit	440	509	586	732	856	1105
CB1000AR	Single unit with left arm	345	397	456	570	667	860
CB1000AL	Single unit with right arm	345	397	456	570	667	860
CB1000WI	F Single seat 60 degree front	246	284	325	407	476	609
CB1000NF	Single seat 30 degree front	246	284	325	407	476	609
CB1000TC	Square table with NB top	192	208	250	302	333	580
Link	Per link	25					

captiva

Captiva is a contoured and comfortable range of modular seating and can be offered in a number of interesting shapes to create innovative auditorium, waiting or relaxed meeting areas as well as formal reception suites. Units can be supplied with narrow or wide fronts which when utilised together can create straight runs but with eye catching and thought provoking shapes.



CC4000 H780:W580:D790:SH420 CC4000AL/AR H780:W640:D790:SH420 CC4000AA H780:W000:D790:SH420 CC4000NF/WF H780: W580: D790: SH420 CC4000TO H360: W800: D800

Retail Pric	e	0	1	2	3	4	5
CC4000	Single unit no arms	220	240	292	377	420	760
CC4000AA	Single armchair unit	400	440	522	601	660	1110
CC4000AR	Single unit with right arm	320	350	412	499	550	950
CC4000AL	Single unit with left arm	320	350	412	499	550	950
CC4000WF	Single seat 60 degree front	240	260	312	397	440	780
CC4000NF	Single seat 30 degree front	240	260	312	397	440	780
CC4000TO	Square table with NB top	185	200	240	290	320	560
Link	Per link	25					



faraday

Faraday provides a professional and stylish finish to any break-out, informal, meeting or reception area. Units are available in one, two or three seater lengths and external or internal corners allow clients to create interesting curves as well as maximising seating space.



FAR-2001 H750: W600: D610: SH440

FAR-2002 H750: W1200: D610: SH440

Retail price		0	1	2	3	4	5
FAR-2001	Single unit	285	315	365	405	560	900
FAR-2002	Two seater unit	505	545	605	665	950	1760
FAR-2003	Three seater unit	720	770	840	920	1330	2600
FAR-2090CC	Concave corner unit	465	505	565	625	910	1280
FAR-2090CX	Convex corner unit	485	525	585	645	930	1320
FAR-Arm	Single arm	100	130	160	190	260	390

royale

Royale comprises a number of elements either with or without backs to create clever combinations and matching tables are also available for use either in-line or free standing. Legs are available in black or chrome.



Royale-1B H880 : W600 : D720 : SH450 / Royale-2B H880 : W1200 : D720 : SH450 / Royale-3B H880 : W1800 : D720 : SH450 Royale-A H600 : W70





Royale-60BC/ BX H880 : W1100 : D720 : SH450 Royale-60 H450 : W1100 : D720 : SH450 Royale-60T H450 : W1100 : D720

Retail Price		0	1	2	3	4	5
Royale-1	Single seat no back	220	245	270	300	340	410
Royale-2	Two seater no back	320	365	410	450	510	780
Royale-3	Three seater no back	390	445	505	575	655	975
Royale-60	60 Degree no back	360	415	475	545	625	945
Royale-1T	Single table	220	245	270	300	340	410
Royale-2T	Double table	320	365	410	450	510	780
Royale-60T	60 Degree table	360	415	475	545	625	945

royale

Crisp, curvaceous, continuous - Royale affords a multitude of configurations from a simple straight run perhaps with arms each side, a corner suite, a semi enclosed U or C shape to a sinuous flow of eye catching and comfortable seating.



Retail Price		0	1	2	3	4	5
Royale-1B	Single seat with back	360	390	428	495	595	780
Royale-2B	Two seater with back	499	559	620	720	920	1220
Royal3-3B	Three seater with back	720	890	970	1110	1410	1840
Royale-60BC	60 Degree concave with back	605	725	905	1045	1345	1775
Royale-60BX	60 Degree convex with back	585	695	845	955	1205	1685
Royale-A	Single arm (fitted)	150	170	190	215	245	305
LINK	Linking Device (each)	25					

For chrome leg option - please suffix code P

pillar

This beautifully made suite has linking devices to lock the units in situ once placed and is ideal for use around a square or round column. Pillar is available in three sections for round columns or four sections for square columns and maximizes seating space in otherwise void areas. If used in areas without columns, a centre piece can be supplied to fill the hole.



Retail Pric	e	0	1	2	3	4	5
PL-3	3 piece with 300mm round hole	2400	2580	2790	3290	3560	4300
PL-4S	4 piece with 300mm square hole	2800	2980	3190	3690	3960	4700
PL-CP	Centre piece	90	110	130	150	190	280

scoop

Provocative in look and practical in application, Scoop can be configured and reconfigured in a variety of shapes and is a versatile suite of comfortable units made with solid hardwood lined frames and enhanced with high quality foams.



Scoop -1 H450 : W450 : D450

Scoop -2 H450 : W900 : D450


Scoop -3 H450: W1350: D450

Retail Price	ce	0	1	2	3	4	5
Scoop -1	Single seat unit	172	187	203	230	255	305
Scoop -2	Two seater unit	280	310	342	396	446	546
Scoop -3	Three seater unit	360	399	445	515	575	695

optional chrome feet (suffix code P eg: scoop-3P) + 15

sombrero

Hats off to this beautifully made circular unit which has a centre backrest that can be removed and fitted once the seat has been placed in situ. The unit comes as standard with an 1800mm diameter footprint but can be made to size as required. A complementary pouffe is also available.



Retail Price		0	1	2	3	4	5
SB18	1800 diameter with centre piece	1049	1124	1208	1559	2284	3491
PF500	500mm diameter pouffe	235	244	255	279	310	350

spin

Providing the ultimate in flexibility, Spin can be configured in any number of shapes providing the perfect solution for receptions, waiting areas and concourses. With its choice of convex and concave units and tables with Acrylic tops... your options are endless.



Retail Price	ce	0 1 2 3 4		4	5		
SP1	Circular unit with back	327	356	396	428	515	581
SP2	Circular unit	234	256	287	311	379	428
SP3	Vertebrae unit	234	256	287	311	379	428
SP5	Concave/ Convex unit	234	256	287	311	379	428
SP2T	Circular table	234	256	287	311	379	428
SP3T	Vertabrae table	234	256	287	311	379	428
SP5T	Concave/ Convex table	234	256	287	311	379	428

ziggy

Ziggy is designed to create interesting and practical shapes in educational or commercial break-out areas. Available as a straight or angled unit with the option of linking devices. Ziggy is finished with stylish top-sewn stitching and comes with black feet as standard. A junior version is also available.





JZZV H330: W540-370: D480

ZZV H440 : W540-370 : D480

Retail Price			1	2	3	4	5
ZZS	Square unit	173	194	221	247	278	399
ZZV	Angled unit	173	194	221	247	278	399
JZZS	Junior square unit	153	174	201	227	256	379
JZZV	Junior angled unit	153	174	201	227	256	379
Link	Pair of metal linking device - 2 per unit	38					

charm

Charm your staff, pupils, clients and visitors with this high quality stylish and eye catching range of seating designed for modern relaxed break-out environments. Manufactured from durable hardwood and ply linings and incorporating generous high density foams, Charm provides a comfortable and space optimizing solution. Two tone upholstery can create a sophisticated and thought provoking finish.







Charm-S	H470:	W1500	: D1500

Charm-R H470: W1500: D1500

Retail Price	ce	0	1	2	3	4	5
Charm-C	Crossed shaped seat	723	793	871	1028	1160	1413
Charm-S	Square shaped seat	723	793	871	1028	1160	1413
Charm-R	Round shaped seat	723	793	871	1028	1160	1413

banquette

These beautifully made units are both comfortable and robust and can be supplied with or without arms or with high sides for a semi enclosed finish. Units can also be made to bespoke widths and heights making Banquette a versatile solution for meetings, casual dining or chill out applications. Tables can be supplied in complementing lengths, widths and finishes and a power and data module can be fitted either into the table top or into the front of the Banquette or arm.



BANQ-1200 H1400: W1200: D700: SH480 BANQ-1800 H1400: W1800: D700: SH480

Retail Price		0	1	2	3	4	5
BANQ-1200	Two seat banquette	1175	1345	1495	1635	1815	2135
BANQ-1800	Three seat banquette	1575	1765	1935	2130	2495	2975
BANQ-A	Single arm	140	170	200	230	300	490
BANQ-H	Single high side	360	410	450	570	720	890
BANQ-T2P (tables availab	Two seat table e in white, beech or oak)	450	_				
BANQ-3TP (tables availab	Three seat table le in white, beech or oak)	750					
	Power and data module DMI available in black, white or grey	330	-				

flute

Flute is beautifully styled and can be supplied as a two or three seater settee or with high sides to provide a semi enclosed meeting environment. Settees and high sided units are provided with two fluted back cushions made with soft fibre to provide a really comfortable feel. The seats are also fluted and sit on a elasticated webbed frame creating excellent levels of comfort. On the high sided units the high back and side sections are also flutted. harmonising perfectly with what is luxurious piece of eye catching furniture.



FLUTE- 1600 H900 : W1600 : D800 : SH480 FLUTE- 2200 H900 : W2200 : D800 : SH480

FLUTE-1600H H1300: W1600: D800: SH480 FLUTE-2200H H1300: W2200: D800: SH480

	-	e la company
	L	
		· ·
		1

Retail Price		0	1	2	3	4	5
FLUTE-1600	Two seater settee	985	1150	1295	1350	1800	222
FLUTE-2200	Three seater settee	1375	1525	1675	1795	2490	349
FLUTE-1600H	Two seater high sided unit	1720	1920	2230	2580	3490	469
FLUTE-2200H	Three seater high sided unit	2320	2550	3070	3420	4520	599
BANQ - T2P (tables available	Two seater table e in white, beech or oak)	450					
BANQ - T3P (tables available	Three seater table e in white, beech or oak)	750					
	Power data module MI available in black, white or grey)	330					

tranquillity

If you need time to chill, think or a quiet chat with colleagues or visitors, Tranquillity will provide the solution. Manufactured from traditional hardwoods, the sides and back for the unit are fitted with connector brackets allowing them to be fitted once the unit is positioned within the workspace. This also allows for any potential furniture move or relocation. Power and data modules can be fitted into the front face of the arm as required.



Tranquillity 2 seater H1360 : W1260 : D790 SH:450

Tranquillity 3 seater H1360 : W2150 : D790 : SH450

Retail Price		0	1	2	3	4	5
Tranquillity 2	Two seater unit	1550	1685	1765	1955	2265	2720
Tranquillity 3	Three seater unit	1835	1990	2085	2320	2695	3295

Accessories

Power & data module (socket + HDMI) available in black, white or grey

0

oasis

Quiet space can be hard to find in a busy working environment but Oasis provides the perfect solution. Crafted from sturdy FSC materials and utilising clever angles Oasis is manufactured with either left or right side entry/exit so can be configured in a number of ways to create clusters, lines or random shaped groups of study pods. The integral worktops are available in White, Beech, or Oak as standard and can be fitted with fixed power modules. Pods can also be fitted with monitor brackets and concealed wiring as required with zipped neat and easy access on the outer wall. Integral worktop included, please specify colour required.



Oasis-1 H1320: W1690: D1410

Retail Price	0	1	2	3	4	5				
Oasis-L left side entry/exit	3999	4299	4599	4999	5599	7899				
Oasis-R right side entry/exit	3999	4299	4599	4999	5599	7899				
Fixed power and data module with adjustable angle on power socket and 2 x USB with smart charge (HDMI or RJ45 - please specify)										
Monitor bracket and zipped ou	ıter wall					160				



curve

Curve is an exceptionally stylish and comfortable family of chairs available in one, two or three seater models and with the option of high panels which create quiet acoustic seating units. With the addition of an adjoining wall Curve can be utilised as a meeting pod, booth or for relaxed dining applications. Tables with rounded ends are available as standard in white, beech or oak.



Retail Price	1	2	3	4	5
Curve-2-Pod Two person pod with table	4325	4815	5155	5673	6783
Curve-4-Pod Four person pod with table	6235	6665	7155	7695	9005
Curve-6 Pod Six person pod with table	7055	7525	8175	8775	10215

Accessories

Flip-up power module 3 sockets, 2 USB+RJ45, HDMI + 2mt cable	199
Pop-up power module-4 sockets, 3.15A fused, 2 USB 1 QI wireless charger, 1RJ45, 1HDMI + 3 mt cable	249
Monitor bracket (fitted)	80



curve

Fixed complementing tables are also available as are pop-up or flip-up power modules. Adjoining walls can be prepped for wire management as required.







CURVE-2 H680 : W1580 : D745 : SH460 : SD500



CURVE-3 H680 : W2200 : D745 : SH460 : SD500

Retail Price		1	2	3	4	5
Curve-1	Single seater tub chair	649	709	793	849	1117
Curve-1HB	Single seat high back tub chair	1695	1895	2010	2199	2649
Curve-2	Two seater tub chair	1115	1192	1296	1382	1656
Curve-2-HB	Two seater high back tub chair	2620	2790	2990	3180	3730
Curve-3	Three seater tub chair	1305	1402	1556	1662	2010
Curve-3HB	Three seater high back tub chair	2990	3180	3450	3680	4295
Cushions	Scatter cushions	50	60	75	85	115

harmony

Harmony provides the perfect solution for meetings, casual dining or as a quiet area away from the humdrum of the office. Convertable into pods Harmony can be supplied as a four or six seater pod with the connecting wall and matching table in Beech, White or Oak as standard with other colours and finishes to special order. Semi private front panels are also available.



HARMONY-2 seater high back unit H1380 : W1500 : D710 : SH450 HARMONY-3 seater high back unit H1380 : W2000 : D710 : SH450

JOINING WALL H1380 : W2400 : D100

Retail Price		0	1	2	3	4	5
Harmony 2HB	Two seat high back unit	840	1010	1160	1300	1480	1800
Harmony 3HB	Three seat high back unit	990	1180	1350	1545	1725	2095
Harmony Semi	Enlosed side panel	360	410	450	570	720	890
Harmony Join	Joining wall	550	650	740	850	990	1200
Harmony-2 Tab	le	300	_				
Harmony-3 Tab	le	380					

harmony

Pod connecting walls can be fitted with cable management trunking to client specification and are supplied as standard with a strengthened central area to accommodate a wall mounted monitor bracket. Units are supplied with robust linking devices that are cleverly concealed once the pod has been constructed, thus achieving a sturdy seamless finish. Units can be easily demounted if a move is required.



HARMONY-4 person pod open H1380 : W1600 : D2400 : SH450 HARMONY-6 person pod open H1380 : W2100 : D2400 : SH450

HARMONY-4 person pod closed H1380 : W1680 : D2400 : SH450 HARMONY-6 person pod closed H1380 : W2180 : D2400 : SH450

Retail Price	0	1	2	3	4	5
Harmony 4 seat pod open	2530	2970	3360	3750	4250	5100
Harmony 4 seat pod closed	3250	3790	4260	4890	5690	6889
Harmony 6 seat pod open	2910	3390	3820	4320	5020	5770
Harmony 6 seat pod closed	3630	4210	4720	5460	6460	7550

Monitor bracket (fitted)


Flip up power module - 3 sockets, 2 USB+RJ45, HDMI + 2mt cable	199
Pop up power module - 4 sockets, 3.15A fused, 2 USB	



80

poetry pod

Poetry Pod is perfect for those informal or impromptu meetings, for casual dining or as chill-out pods and can be supplied with tables in a host of colours. A choice of flip up or pop up power data and wireless charge modules can be fitted into tables and cable access is included in the construction of the adjoining wall which as standard is designed to accommodate wall mounted monitors.



Retail Price	0	1	2	3	4	5
POETRY-4 seat pod open	2850	3410	3700	4390	4990	5990
POETRY-4 seat pod closed	3570	4230	4600	5530	6430	7770
POETRY-6 seat pod open	3370	3990	4540	5150	5850	6810
POETRY-6 seat pod closed	4090	4810	5440	6290	7290	8590
Accessories Flip up power module - 3 sockets, 2 USB+RJ45, HDMI + 2mt			199			D
Pop up power module - 4 sockets, 3.15A fused, 2 USB 1 QI wireless charger,1 RJ45, 1 HDMI + 2mt cable			249			, 815
Monitor bracket (fitted)			80			

poetry

Poetry Pod is manufactured to exact measurements and is fitted with robust inconspicuous joining links enabling the media wall units to be individually locked into place once in situ as well as being suitable for de-mounting should a move be necessary.

POETRY-2 seat unit H900 : W1400 : D640 : SH490 POETRY-3 seat unit H900 : W1800 : D640 : SH490





POETRY-2 seat unit with outer back and sides H1380: W1600: D740: SH490 POETRY-3 seat unit with outer back and sides H1380: W2000: D740: SH490

POETRY-4 person pod open H1380 : W1500 : D2280 : SH490 POETRY-6 person pod open H1380 : W1900 : D2280 : SH490





POETRY-4 person pod closed H1380 : W1600 : D2280 : SH490 POETRY-6 person pod closed H1380 : W2000 : D2280 : SH490

Retail Price	0	1	2	3	4	5
POETRY-2 two seat unit	680	870	930	1090	1180	1445
POETRY-2 outer high back	320	360	400	530	670	800
POETRY-3 three seat unit	820	1030	1220	1350	1545	1850
POETRY-3 outer high back	400	450	490	610	695	765
POETRY-side panel each	360	410	450	570	720	890
POETRY-shared joining wall	550	650	740	850	990	1200
POETRY-2 table	300					
POETRY-3 table	380					

fabric guide

GROUP 0

Phoenix, Citadel

GROUP

Camira Advantage, Gravity, Era, Rivet, Xtreme

Sprint, Canopy, Manhattan

Faux Leather VCF Black, Brown, Beige, White Lexaire

Vinyl Paintbox, Classic, Plus

GROUP :

Camira Chateau, Mainline +, Vita, X2, Aspect, Patina

Urban, Manila Yarwood Dollaro

Faux Leather

ROUP 3

Camira Aquarius, Blazer, Blazer Lite, Mainline Flax, Honeycomb

Hemp, Hi-Tec, 24/7 Flax

Intervene Plain and Texture, Landscape Balance and Contact

Silk, Synergy, Halcyon Cedar, Regent Halcyon Blossom, Halcyon Aspen, Track

Vinyl Just Colour, Panaz Cadet Zest, Expressions Colour Heaven

ROUP 4

Camira Craggan, Craggan Flax, Individuo, Mainline Flax Stripe, Yoredale

GROUP 5

Camira Zap, Synergy Quilt, Corrosion, Nettle Aztec, Armadillo

Leather Crest Contempo, Shelly, Yarwood Style

We do not charge for two-tone upholstery within the same group.

Two-tone using different groups are charged at the higher group price.



Stocked Reception & Soft Seating

The reception area is considered by many to be one of the most important parts of an office when it comes to impressing new clients, and the stylish and highly functional range of leather and fabric reception seating is beautifully crafted to comfortably accommodate all users regardless of their shape and size.







London - Stocked Reception Seating



London Leather Reception Seating

London is an attractive, faux leather seating solution where versatility and comfort are a top priority. Not only do the conveniently sized one and two seater tub chairs allow for many placement options within a reception area, but the sturdy construction ensures that these attractive chairs will grace any office for years to come.

- · Available in 1, 2 and 3 seater combinations
- · Square reception chairs with a matching reception table
- · Epoxy coated square section steel frame
- Durable leather faced upholstery with deep cushioned seats

Code	Description	RRP
LON50001	Single chair	£382
LON50002	Two seater chair	£588

Finish



Dimensions

Code	Overall depth	Overall width	Back width	Back height	Seat height	Seat depth	Seat width
LON50001	670	670	460	340	430	490	460
LON50002	670	1185	980	340	430	490	980





Benotto - Stocked Reception Seating



Benotto Leather Reception Seating

Benotto has a wrap-around seating design that provides the comfort employees and visitors desire, and you can also rest assured knowing that you can rely on its style and durability for many years. The square stainless steel frame and cylindrical legs add a touch of modernism to these comfortable, stylish faux leather chairs.

- · Available in 1, 2 and 3 seater combinations
- · Curved, padded wrap around sides and back rest
- Square underframe with cylindrical leg design
- Durable leather effect upholstery with deep cushioned seats

Code	Description	RRP
BEN50001	Single chair	£502
BEN50002	Two seater	£711
BEN50003	Three seater	£919

Finish



Dimensions

Code	Overall depth	Overall width	Back width	Back height	Seat height	Seat depth	Seat width
BEN50001	680	720	560	320	430	510	560
BEN50002	680	1270	1060	320	430	510	1060
BEN50002	680	1770	1560	320	430	510	1560





Helsinki - Stocked Reception Seating



Helsinki Leather Reception Seating

The large, comfortable and luxurious Helsinki reception sofas will make lovely additions to any office or reception area.

Available in black leather with a sturdy silver base, the deep padded seats and backs offer unmatched comfort and support for both employees and visitors sitting for extended periods of time, whilst at the same time adding a look of modern sophistication.

- · Black leather faced reception seating ideal for any modern interior
- · Available in 1, 2 and 3 seater combinations
- Silver steel base and legs for strength and stability
- Square reception chairs with a matching reception table

Code	Description	RRP
HEL50001	Single chair	£579
HEL50002	Two seater	£836
HEL50004	Three seater	£1223
HEL50003	Table	£227

Finish



Dimensions Overall Overall Back Back Some depth width width beight bei

Code	Overall depth	Overall width	Back width	Back height	Seat height	Seat depth	Seat width	
HEL50001	710	800	555	395	455	525	555	
HEL50002	710	1340	1105	395	455	525	1105	
HEL50004	710	1880	1640	395	455	525	1640	
4FI 50003	800	1000	565					





Quatro - Stocked Modular Reception Seating

4.0 % discount off all marked prices



Quatro Leather Modular Reception Seating

The Quatro modular corner unit is upholstered in a durable black leather finish with deep cushioned seats and a generous mid-height padded back rest which offers excellent support and increased user comfort. Interlocking capabilities, quality construction and high traffic design deliver a vast array of linear configurations, to suit any reception space or waiting area.

- Black leather faced modular reception seating with linking bracket
- Deep foam filled seat and back provide excellent user support
- Stylish curved chrome legs with plastic feet caps
- · Ideal for use in reception areas, waiting rooms or lobbies

Code	Description	RRF
QTR50001	Straight unit	£38
QTR50002	Corner unit	£42

Finish



Dimensions

Code	Overall depth	Overall width	Overall height	Seat height	Seat depth	Seat width
QTR50001	745	550	710	420	540	550
QTR50002	745	745	710	420	540	550





Alto - Stocked Modular Reception Seating





Alto Fabric Modular Reception Seating

Alto is a modular range of reception furniture that can be customised to fit the specific needs of the modern office, providing comfortable office seating for visitors while they wait. The flexibility of the modular components with curved, straight, left and right hand options allows for multiple configurations without sacrificing on style.

- · Simple, versatile selection of shapes for large and small footprints
- Easy to move and re-configure to suit different environments
- · Deep-foamed seats offering enhanced comfort within relaxation areas
- Solid wooden internal construction

Code	Description	RRP
ALT50001	No arms	£249
ALT50007	Corner section	£519
ALT50008	Table	£151

Fabric






Dimensions

Code	Overall depth	Overall width	Overall height	Seat height	Seat depth	Seat width
ALT50001	640	580	780	420	490	580
ALT50007	665	665	780	420	490	580
ALTEGORGO	000	000	075			





Slender - Stocked Reception Seating



Slender Fabric Single & Double Reception Seating

Slender is a clean, attractive soft seating solution that can add to the welcoming atmosphere of any reception area, allowing visitors to feel at ease while they wait. The conveniently sized one and two seater tub chairs are fully upholstered and available in different colour and fabric options to match any existing office colour scheme.

- · Available in 1 and 2 seater combinations
- Multitude of fabric and colour options available
- · Curved, contoured backs for enhanced comfort
- · Matching feet options to glide across the floor

Code	Description	RRF
SLE50001	Single chair	£42
SLE50002	Two seater	£64

Fabric



Dimensions

Code	Overall depth	Overall width	Back width	Back height	Seat height	Seat depth	Seat width
SLE50001	580	620	630	330	430	500	500
SLE50002	600	1225	1000	330	430	540	1120





£755.00RRP

SINGLE SEATER

BLACK • BSL/X200/BK



Metro

FROM £401.00RRP

Stylish & Modern High Back Tub Style Armchair **Upholstered in a Durable Leather Effect Finish**

- · Generous deep cushioned seat and backrest with sectional upholstery and stylish stitch detail
- Robust framework with mahogany stained feet
- Suitable for meeting room and reception areas



£401.00RRP SINGLE SEATER

	mm
SEAT WIDTH	725
SEAT DEPTH	640
SEAT HEIGHT	430
(1) BACK WIDTH	725
BACK HEIGHT	770





£669.00RRP TWO SEATER BACK WIDTH BROWN • 7782/BW BACK HEIGHT

mm 1050	
540	
440	
1040	

SEAT HEIGHT



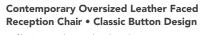
£/89.00	
THREE SEATER	
BROWN • 7783/BW	

C700 00PP

510
540
440
520
760

Valencia

FROM **£755.00**RRF



- Classic square buttoned stitching design
- Stunning stainless steel frame encompassing curvaceous leg design
- · Cushions mounted to frame via straps for an almost 'suspended' feel



£755.00RRP SINGLE SEATER BLACK • BSL/X100/BK

SEAT WIDTH	760	
EAT DEPTH	520	
SEAT HEIGHT	420	£1
BACK WIDTH	760	TV
************	********	DI

,182.00RRP NO SEATER BLACK • BSL/X101/BK

	mm
SEAT WIDTH	1390
SEAT DEPTH	520
SEAT HEIGHT	420
BACK WIDTH	1390
BACK HEIGHT	530

Belmont

FROM **£755.00**RRP



Contemporary Cubed Leather Faced Reception Chair with Stainless Steel Frame

- · An elegant cubed reception chair upholstered in a black leather finish, creating a retro image
- Oversized deep cushioned seat with medium height supportive backrest
- Stylish stainless steel frame and integrated leg supports wrap around the chair to create an illusion of being 'suspended'

SEAT WIDTH	560
SEAT DEPTH	580
SEAT HEIGHT	410
BACK WIDTH	860
BACK HEIGHT	295
4	
2 4	
0	_
	n
	13











£1,671.00RRP THREE SEATER BLACK • BSL/X202/BK

SEAT WIDTH	mm 1660
SEAT DEPTH	580
SEAT HEIGHT	410
BACK WIDTH	1960
BACK HEIGHT	295

Wave Series

MAIN IMAGE/BELOW CONFIG.

Please allow 15 working days from date of order

£2,515.00RRP £1,825.00RRP BELOW CONFIG - PLAIN FABRIC £3,053.00RRP

BELOW CONFIG - PLAIN FABRIC £2,589.00RRF

Contemporary Modular Reception Seating Collection



curvature for increased comfort and aesthetics Available in the following fabrics as standard:







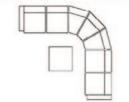


Config (Main image below) comprises of:

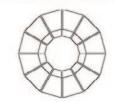
- 1 x Armchair Unit
- 1 x Rectangular Right Arm Unit
- 2 x Rectangular Units
- 1 x Concave Unit
- 1 x Convex Unit
- 1 x Rectangular Left Arm Unit
- 1 x Square Beech Top Table Unit

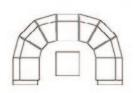






BELOW CONFIG - PLAIN FABRIC





1 Armchair Unit



PLAIN • BSF/O600

£576.00RRP STRIPES • BSF/O600/ST

O SEAT WIDTH	mm 570
SEAT DEPTH	520
SEAT HEIGHT	430
O BACK WIDTH	570





£334.00RRP

PLAIN • BSF/O400

£535.00RRP

STRIPES • BSF/O400/ST

	mm
SEAT WIDTH	570
SEAT DEPTH	520
SEAT HEIGHT	430
BACK WIDTH	570
DACK UFICUT	000



£247.00RRP

PLAIN • BSF/O100

£448.00RRP

STRIPES • BSF/O100/ST

	mm
SEAT WIDTH	570
SEAT DEPTH	520
SEAT HEIGHT	430
BACK WIDTH	570
BACK HEIGHT	800



£254.00RRP

PLAIN • BSF/O300

£455.00RRP

STRIPES • BSF/O300/ST

SEAT WIDTH	mm 230-450
SEAT DEPTH	520
SEAT HEIGHT	430
BACK WIDTH	570
DACK HEIGHT	900



£254.00RRP

PLAIN • BSF/O200

£455.00RRP

STRIPES • BSF/O200/ST

SEAT WIDTH	mm 450-230
SEAT DEPTH	520
SEAT HEIGHT	430
BACK WIDTH	230
BACK HEIGHT	800



£334.00RRP

PLAIN • BSF/O500

£535.00RRP

STRIPES • BSF/O500/ST

	mm
SEAT WIDTH	570
SEAT DEPTH	520
SEAT HEIGHT	430
BACK WIDTH	570

BACK HEIGHT





Leading suppliers of furniture in the South East

Offices, Schools, Surgeries,
Pubs & clubs, Home office,
Designer furniture, Libraries
Laboratories & Computer suites

Call us to visit our new showroom in Chessington to try the products out!

Showroom: Unit 6 Chessington Trade Park, Chessington, Surrey KT9 1TW
Office address: 6 Shelvers Way, Tadworth, Surrey KT20 5QN
Tel: 0844 800 0160

www.furnitureandrefurbishment.co.uk
Email: info@furnitureandrefurbishment.co.uk.